Nour- EL-Din, Nahed*^{1,2}; E. M. A. El-Azazi²; M. A. M. Ali³ and M. A. El-Mekawy⁴
1-Faculty of Applied Science, Taibah University, Al-madina Al-Monawarah, Saudi Arabia,.; 2 Range Dept., Desert Research Centre, El-Matareya, Cairo, Egypt;
3Egyptian Deserts Gene Bank, North Sinai Research Station, Desert Research Center, El-Arish, Egypt;

4Plant Production Dept., Faculty of Environmental Agriculture Science, Suez Canal University, Egypt.

* Corresponding author: nahed.nour22@gmail.com, <u>narp_drc@yahoo.com</u>

Received: October 20, 2022 Accepted: January 20, 2023

ABSTRACT

The present study was carried out in Egyptian Deserts Gene Bank (EDGB), North Sinai Research Station, Desert Research Centre, Egypt. The present study investigated the responses of *Balanites aegyptiaca* seeds to some chemical and physical factors, such as mechanical scarification, chemical scarification, GA_3 (gibberellic acid), dry heat treatment, potassium nitrate (KNO₃) in solutions of water, sulphuric acid (H₂SO₄), hydrogen peroxide (H₂O₂), tap and hot water. Results indicated that the highest germination percentage 73.50% was achieved with dry heat treatments at 60 °C for 15 minutes. Treated seeds with dry heat treatments at 60 °C for 15 minutes enhanced standard germination percentage to 70.62 % and germination percentage, germination rate and standard germination. Some treatments were found to decrease germination percentage, standard germination and germination rate.

Keywords: Balanites aegyptiaca, gene bank, seed dormancy, viability, germination, gibberellic acid; dry heat, mechanical scarification .

INTRODUCTION

Balanites aegyptiaca (L.) Del. known as desert date [1] or myrobolan and heglig⁽²⁾. It is an important tree crop of the savannah zone and semi arid tropical region of Africa. The leaves are used as food, the bark as a substance for fishing and the wood as yoke for draught animals and hand implements. The nut is obtained after the removal of the flesh and pulp of the fruit. It contains a kernel with oil and protein contents ranging from 30% to 60% and from 20% to 30%, respectively⁽¹⁾.

Balanites aegyptiaca has been found to have potential for industrial applications as raw material in the manufacture of soap, candle, chemicals and cosmetics as well as pharmaceutical products. The kernel meal remaining after oil extraction can be used as livestock feed⁽³⁾. The processing of *Balanites aegyptiaca* Fruit involves soaking in water for 3 days and washing off the pulp to obtain the nut. The nut is sun-dried for several hours and the kernel is obtained cracking with stone on top of another stone or a hard flat surface⁽⁴⁾

Seed germination in arid and semi-arid regions has been studied mainly in annual species^(5,6) but their germination patterns differ widely from those of perennial species. Many perennial species present a combination of endogenous (morphological and/or physiological) and exogenous (physical and/or mechanical) dormancy⁽⁷⁾. Seeds with water impermeable coverings are common among perennial species. They have a physical dormancy⁽⁸⁾. The

process of seed coat breakdown distributes germination of seeds over time to increase chances of successful establishment⁽⁹⁾. Immersion in concentrated sulphuric acid increases germination in some species of Opuntia⁽¹⁰⁾. In this manner, the composition of the seed bank plays a critical role in the maintenance of the vegetation community in tidal freshwater wetlands^(11,12).

Many species produce seeds that do not germinate shortly after dispersal and require a period of species-specific after-ripening through dry storage ${}^{(8,13,14,15)}$. Both storage conditions and duration are important factors in regulating the after-ripening process ${}^{(16,17,18)}$.

Bass *et al.*⁽¹⁹⁾ conducted germination studies using water, KNO₃ in water, and GA₃ in water as moistening agents for L. fendleri , L. gordonii, and L. palmeri , and as pregermination soaking treatments for L. gordonii and L. palmeri. Seeds were germinated under light and in total darkness at various temperature regimes. When used as a moistening agent, GA₃ solution had a beneficial effect on germination of seeds of all these species and appeared to replace the light requirement in L.fendleri in the dark and improve the germination response over the temperature range evaluated. GA₃ was applied to L. gordonii and L. palmeri by both soaking and spraying methods. Inhibition of germination in the dark was overcome by treating L. fendleri seeds with 400 ppm of GA₃ for 20 h ⁽²⁰⁾. Seed dormancy in L. gordonii was broken by dusting the seed with 90% gibberellic powder (15- 20 mg per gram of seeds) according to Sharir *et al.* ⁽²⁰⁾. In both studies^(19,20), soaking seeds with GA₃ was more effective than spraying or dusting with GA₃ powder.

MATERIALS AND METHODS

Seed collection:

Seeds of *Balanites aegyptiaca* (L.) Del. were collected from Paris village, New valley, Egypt which located at latitude 24° 40' 82 N, longitude 30° 36' 86 03 E and altitude 51 M. Fruits were collected in maturity stage while seed were spread on filter paper and dried in dry room of +22 °C and 10 % RH.



A. Balanites aegyptiaca plant B. Balanites aegyptiaca fruit Fig. (1). A and B illustrate Balanites aegyptiaca plant and fruit

Drying seeds:

Ripened fruits were collected from the standing trees, cleaning pulp and dried in Egyptian Deserts Gene Bank, after processing seeds to conservation room. Seeds moisture for

active conservation should be between 3% and 7% and Seeds moisture for Base conservation should be between 3% and $8\%^{(21)}$.

Germination test:

Germination test was carried out according to the guidelines of the Association of Official Seed Analysis⁽²²⁾. Germination tests were done under germination incubator. Seeds were placed in white plastic container (15cm wide, 23.2cm length, 10cm. depth) filled with mixture media of clay and sand (1:1) which were used in different treatments. Each treatment used 100 seeds divided into four replicates; i.e., twenty-five seeds were sown in each replicate. Two climatic conditions were applied to examine the environmental conditions; 8h dark, 30 °C, 16 h light, 35 °C with relative humidity of 85% using parafilm (laboratory film) to close the container well turned. Distilled water was used to irrigate the media. Seed germination were counted after 7, 10, 15, 20 and 25 days. Growth chambers model (Challenge 500, CH500 VL S/N 7250) was used. The following parameters were measured:

- **1.** T.Z viability %
- **2.** Germination Percentage (G %) was calculated as (total number of germinated seeds)/ (total number of seeds) X 100 according to Bewley *et al.*⁽¹³⁾.
- **3.** Standard Germination Percentage (SG %) was calculated as (Total number of normal seedlings)/(Total number of seeds used) X 100 according to I.S.T.A ⁽²³⁾.
- **4.** Viability Percentage (V %) was also calculated as (Number of normal germination seeds + number of abnormal germination seeds + hard seeds) / (total number of seeds) X 100.
- 5. Dormancy Percentage (D %) was obtained as (hard seeds) / (total number of seeds) X 100.
- Germination rate (GR) was a calculated as (Number of germinated seeds)/(Days to first count)++ (Number of germinated seeds)/ (Days of final count) according to Maguire⁽²⁴⁾.
- 7. Tetrazolium test:

was conducted to assess the percent viability of seeds that were stored under different storage conditions and periods. That was done using Tetrazolium salt (2-, 3-, 5-triphenyltetrazolium chloride, C19H15CIN4, TTC red) and TTC with concentration of 0.1%. Staining pattern of the seeds was evaluated under a low-powered binocular microscope; viable tissues stain appeared bright red while pink and very dark red stains indicate dead tissue⁽²²⁾.

Breaking Dormancy treatments:

Seeds of *Balanites aegyptica* (L.) Del. were subjected to the following pre- treatments before sowing:

Table (1). Breaking dormancy treatments for Balanites aegyptica (L.) Del.

| No | Treatments | Time of treatments |
|----|------------------------------------|------------------------------------|
| 1 | Control | 0 |
| 2 | Hot water 70 °C | For 24 h |
| 3 | $GA_{3}10^{-3}M$ | For 24 h |
| 4 | H ₂ so ₄ 98% | For 10 min |
| 5 | Dry heat 60 °C | For 15 min |
| 6 | KNO ₃ 0.2% | Used to apposition of sowing water |
| 7 | Normal water | For 72 h |
| 8 | H ₂ O ₂ 1% | For 24 h |
| 9 | Mechanical scarification | 0 |

RESULTS

Effect of dormancy treatments on germination percentage of *Balanites aegyptiaca*:

Variation in germination responses across different breaking dormancy treatments were elucidated in figure (2). Results showed increasing germination percentage from 40.03% to 67.40 % when seed treated with hot water at 70 °C for 24 hours. Treated seed with GA₃ 10⁻³M for 24 hours increased germination percentage from 40.03% to 58.80%. Treated seeds with 98% H₂ **SO**₄ for 10 Min and 1% H₂O₂ for 24 hours increased germination percentage from 40.03% to 54% and 42.92% on succession, while treated seeds with dry heat of 60 °C for 15 Min, gave the highest germination percentage. Using 0.2% KNO₃ to appose sowing water gave little increments in germination percentage (46.60%). Normal tap water for 72 hours resulted in lower germination (54.32%) while mechanical scarification enhances seed germination in *Balanites aegyptiaca* from 40.03% to 63.94%.

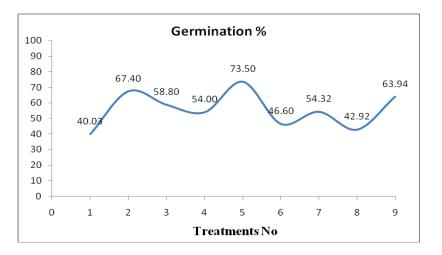


Fig. (2). The response of germinating Balanites aegyptiaca to dormancy treatments.

1: Control, 2: hot water 70 °C for 24 hours, 3: $GA_3 10^{-3}$ M for 24 hours, 4: H_2 SO 4 98% for 10 Min, 5: Dry heat 60 °C for 15 Min, 6: KNO₃ 0.2%, 7: normal water for 72 hours, 8: H_2O_2 1% for 24 hours and 9: mechanical scarification.

Effect of dormancy treatments on standard germination percentage of *Balanites aegyptiaca*:

Data presented in Figure (3) showed that treated seeds of *B. aegyptiaca with dry* heat of 60 °C for 15 Min treatments gave the highest standard germination percentage while treated seed with hot water of 70 °C for 24 hours improved germination from 39.03% in untreated seed (control) to 65.1%. Soaked seed in 1% H_2O_2 for 24 hours gave the least value of standard germination percentage while soaked seeds in 98% H_2 SO₄ for 10 Min and using 0.2% KNO₃ to appose sowing water Treated seed with Gibberellic acid increased standard germination up to 54.95%. The best results for improving the germination percentage were attained by treated seeds with dry heat of 60 °C for 15 Min.

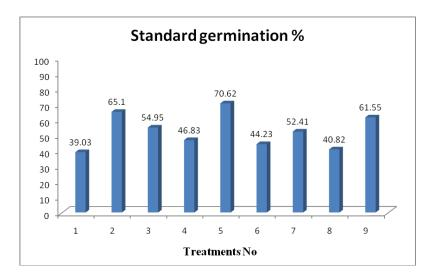


Fig. (3). The response of *Balanites aegyptiaca* standard germination% to dormancy treatments.

1: Control, 2: hot water 70 °C for 24 hours, 3: $GA_3 10^{-3}$ M for 24 hours, 4: H_2 SO ₄ 98% for 10 Min, 5: Dry heat 60 °C for 15 Min, 6: KNO₃ 0.2%, 7: normal water for 72 hours, 8: H_2O_2 1% for 24 hours and 9: mechanical scarification.

Effect of dormancy treatments on viability percentage of Balanites aegyptiaca:

Table (3) indicated that the viability of seed after exposure to different breaking dormancy treatments tended to increase / decrease (please check??). Untreated seeds gave 99% viable seeds. Tetrazolium test showed that seeds were 99.91% viable when treated with normal water for 72 hours and 99.63 % viable when treated with $GA_310^{-3}M$ for 24h. Treated seeds with 98% H_2SO_4 for 10 min decreased the viability of seed to 96.34%. Results showed significant differences between viable seeds preconditioned with various treatments where most seeds that did not germinate were in a state of dormancy; these ungerminated seeds are 96% viable. The best results for enhancing the viability percentage were attained by treated seeds with normal water for 72 h.

Table (3). The viability of seeds after pretreatments (Tetrazolium staining test was applied to seeds that failed to germination).

| TR NO. | Dormancy treatments | Viability % |
|--------|---|-------------|
| TR 1 | Control | 99.00 |
| TR 2 | hot water 70 °C for 24h | 96.63 |
| TR 3 | $GA_{3}10^{-3}M$ for 24h | 99.63 |
| TR 4 | H ₂ SO ₄ 98% for 10 min | 96.34 |
| TR 5 | Dry heat 60 °C for 15 min | 98.35 |
| TR 6 | KNO ₃ 0.2% | 97.59 |
| TR 7 | Normal water for 72 h | 99.91 |
| TR 8 | H ₂ O ₂ 1% for 24 h | 98.62 |
| TR 9 | Mechanical scarification | 96.90 |

Effect of dormancy treatments on germination rate of Balanites aegyptiaca:

Germination rate of *B. aegyptiaca* seeds incurrence by treated with different dormancy breaking treatments, as well as, used some treatments (KNO₃ 0.2%, H₂O₂ 1% for 24 hours) decrements germination rate.

Treated seeds with dry heat of 60 °C for 15 min gave the highest germination rate (1.3) while soaked seeds in hot water of 70 °C for 24h increased germination rate from 0.99 to 1.18. Soaked seeds in GA₃10 ⁻³M for 24h increased germination rate from 0.99 to 1.17 while treated seeds with mechanical scarification increased germination rate from 0.99 to 1.12. Soaked seeds in 98% H₂SO₄ for 10 min increased germination rate from 0.99 to 1.02 while treated seeds of *B. aegyptiaca* with 0.2% KNO₃ and 1% H₂O₂ for 24 h decreased germination rate from 0.99 to 0.87 and 0.8 with respectively No differences were found when treated seeds with normal water for 72 h compared with the control. The best results for enhancing the germination rate were attained by treated seeds with Dry heat of 60 °C for 15 min.

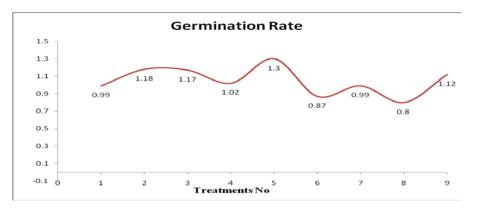


Fig. (4). Effect of dormancy treatments on germination rate of *Balanites aegyptiaca*. 1: Control, 2: hot water 70 °C for 24 hours, 3: $GA_3 10^{-3}$ M for 24 hours, 4: H_2 SO ₄ 98% for 10 Min, 5: Dry heat 60 °C for 15 Min, 6: KNO₃ 0.2%, 7: normal water for 72 hours, 8: H_2O_2 1% for 24 hours and 9: mechanical scarification.

DISCUSSION

There are significant differences in the germination of *B. aegyptiaca* seed of different dormancy treatments compared with the control which indicated physical and physiological dormancy of *B. aegyptiaca* seeds. Germination response of improved selection of *Balanites aegyptiaca* seed to soaking in hot water in the present study was similar to that reported by Duval and NeSmith⁽²⁵⁾. Several studies have shown improvement in germination with hot water treatments^(26,27,28).

In the present study, soaking seeds in water was found to be as effective in promoting germination as soaking the seeds in GA_3 . These results were confirmed by Tansi (1999) who studied the break of seed dormancy in *Capparis spinosa* using mechanical, chemical and physical treatments under laboratory, greenhouse and field conditions. Tetrazolium test indicated that seeds were 97% viable and exhibited 20.7% germination. The highest germination of 53% was obtained in seeds soaked in 400ppm GA_3 for 120 min after treatment with sulfuric acid for 20 min.

Significant enhancing in the germination responses to GA3 treatments was attained in the present study. Similar results were found in *B. aegyptiaca* seed (Baskin and Baskin, 1988).

It appeared that dry heat treatments of 60 °C for 15 min enhancing germination percentage and germination rate. Many studies have shown that dry heat treatments (60 °C - 100 °C) tended to improve germination of hard seeds of some leguminous species⁽²⁶⁾. Schelin *et al.*⁽²⁸⁾ reported that *B. aegyptiaca* seeds possess physical, physiological or combined dormancy when seeds were subjected to different dry heat treatments at 60 °C, 80 °C and 100 °C for 15, 30 and 60 min. Moreover, it seems that low intensity heat shock elicited increased germination.

Mechanical scarification tends to improve germination percentage, standard germination and germination rate. Similar results were obtained for hard seed coat⁽²⁹⁾. Hydrogen peroxide appeared to increase germination percentage with no significant difference compared with the control. Duval and NeSmith ⁽²⁵⁾ treated seeds of triploid watermelons with hydrogen peroxide of 0%, 1%, 2%, 4% or 8% aqueous in ager seeds and germinated on agar at constant 28 °C in the dark. All H₂O₂ treatments increased final percentage germination relative to the control by as much as 70%. Furthermore, H₂O₂ treatments at >2% severely injured germinating seeds.

Treatments with sulphuric acid tend to improve germination percentage, standard germination and germination rate. Patane and Gresta⁽³⁰⁾ reported that chemical scarification with sulphuric acid was effective in reducing the hardness of the seed but at the highest studied concentration of 70% and the longest time studied exposure of 60 min.

Conclusion

Balanites aegyptiaca seed appeared to be affect by pre-treatment breaking dormancy. Treated seeds with dry heat at 60 °C for 15 minutes resulted in the highest germination percentage of 73.50%, enhanced standard germination percentage to 70.62 % and germination rate to 1.3. The highest viability percentage was attained when seeds treated with normal (tap) water for 72 hours. The present study concluded the possibility of *Balanites aegyptiaca* seeds to be responded to breaking dormancy treatments.

REFERENCES

- Hall, J.B. and Walker, D.H. (1991). *Balanites aegyptiaca*: a monograph. School of Agricultural and Forest Sciences, University of Wales, Bangor, UK J. Agric. Res., 27: 373–379.
- 2- Boulos, L. (2000). Flora of Egypt vol. 2 (2000) p.140,218
- 3- Abu-Al-Futuh, I. M. (1983). Balanites aegyptiaca: an unutilized raw material potential ready for agro-industrial exploitation. United Nations Industrial Development Organization Report TF/INT/77/021, Vienna.
- 4- Aviara, N.A; Haque, M.A. and Gwandzang, M.I. (1999). Physical properties of guna seeds. J. Agric. Engin. Res., 73:105–111.
- 5- Gutterman, Y. (1993). Seed Germination in Desert Plants. Berlin, Springer, 253pp.
- 6- Kigel, J. (1995). Seed germination in arid and semiarid regions. In: Kigel, J., Galili, G. (Eds.), Seed Development and Germination. Marcel Dekker, Inc., New York, NY, 853pp.
- 7- Morpeth, D.R. and Hall, A.M. (2000). Microbial enhancement of seed germination in Rosa corymbifera 'Laxa'. Seed Sci. Res., 10: 489–494.
- 8- Baskin, J.M. and Baskin, C.C. (1998). Seeds. Ecology, Biogeography and Evolution of Dormancy and Germination. Academic Press Inc., San Diego, CA, 666pp.
- 9- Egley, G.H. (1993). Water-impermeable seed coverings as barriers to germination. In: Taylorson, R.B. (Ed.), Recent Advances in the Development and Germination of Seeds. Plenum Press, New York, NY,295pp.

- 10- Potter, R.L.; Petersen, J.L. and Ueckert, D.N. (1984). Germination responses of *Opuntia* spp. to temperature, scarification and other seed treatments. Weed Science 32:106–110.
- 11- Parker, V.T.; Simpson, R.L. and Leck, M.A. (1989). Pattern and process in the dynamics of seed banks, in: Leck, M.A., Parker, V.T., Simpson, R.L. (Eds.), Ecology of Soil Seed Banks. Academic Press, San Diego,pp. 367–384.
- 12- Leck, M.A. and Simpson, R.L. (1995). Ten year seed bank and vegetation dynamics of a tidal freshwater marsh. Am. J. Bot., 82:1547–1557.
- 13- Bewley, J.D. and Black, M. (1994). Physiology and Biochemistry of Seeds. vol. 2. Springer-Verlag, Berlin.
- 14- Simpson, G.M. (1990). Seed Dormancy in Grasses. Cambridge University Press, New York, NY.
- 15- Gozlan, S. and Gutterman, Y. (1999). Dry storage temperatures, duration, and salt concentrations affect germination of local and edaphic ecotypes of *Hordeum spontaneum* (Poaceae) from Israel. Biol. J. Linn. Soc., 67:163–180.
- 16- Paterson, J.G.; Goodchild, N.A. and Boyd, W.J.R. (1976). Effect of storage temperature, storage duration and germination temperature on the dormancy of seed of *Avena fatua* L. and *Avena barbata* Pott ex Link. Aust.
- 17- Peishi, Z.; Plummer, J.A.; Turner, D.W.; Choengsaat, D. and Bell, D.T. (1999). Low- and high-temperature storage effects on viability and germinability of seeds of three Australian Asteraceae. Aust. J. Bot., 47: 265–275.
- 18- Murdoch, A.J. and Ellis, R.H. (2000). Dormancy, viability and longevity. In: Fenner,M. (Ed.), Seeds. The Ecology of Regeneration in Plant Communities, second ed. CAB International, Wallingford, pp. 183–214.
- 19- Bass, L.N.; Clark, D.C. and Sayers, R.L. (1966). Germination experiments with seed of Lesquerella species. Proc. Assoc. Off. Seed Analysts 56:148-153.
- 20- Sharir, A. and Gelmond, H. (1971). Germination studies of Lesquerella fendleri and L. gordonii , with reference to their cultivation. Econ. Bot., 25:55-59.
- 21- Rao, N. K.J.; Hanson, D.M.E.K.; Ghosh, D.N. and Michael, L. (2006). Ipgri Handbooks for Genebanks No. 8, IPGRI, Rome, Italy.
- 22- A.O.S.A., Association of Official Seed Analysts (1978). Rules for testing seeds. D.f. Grade (ed.) proc. Asso. Off. Anal., 3(3), Washington, D.C.
- 23- I.S.T.A International Seed Testing Association (1996). International rules for seed testing. Seed science and technology, 24 (supplement): 1-335 p.
- 24- Maguire, J.D. (1962). Speed of germination– aid in selection and evaluation for seedling emergence and vigor. Crop Sci., 2 : 176-177.
- 25- Duval, J-R and NeSmith, D-S. (2000). Treatment with hydrogen peroxide and seedcoat removal or clipping improve germination of 'Genesis' triploid watermelon. HortScience,35(1): 85-86.
- 26- Teketay, D. (1996). Germination ecology of twelve indigenous and eight exotic multipurpose leguminous species from Ethiopia. Forest Ecology and Management, 80:209-223.
- 27- Kannan, K.S.; A. Augustine and P.K. Ashokan (1996). Seed dormancy and pretreatments to enhance germination in selected *Albizia* species. J. Tropical Forest Sci., 8:369-380.
- 28- Schelin, M.; Tigabu, M.; Eriksson, I.; Sawadogo, L. and Oden, P-C. (2003). Effects of scarification, gibberellic acid and dry heat treatments on the germination of *Balanites aegyptiaca* seeds from the Sudanian savanna in Burkina Faso. Seed Science and Technology; 31(3):605-617.

- 29- Stilinovic, C. and M. Grabic (1988). Effect of various presowing treatments on the germination of some woody ornamental seeds. Acta Hort. 1(226):239:245.
- 30- Patane, C. and Gresta, F.(2006). Germination of Astragalus hamosus and Medicago orbicularis as affected by seed-coat dormancy breaking techniques. J. Arid Environ. 67(I.1):165-173.

تعزيز إنبات بذور اBalanites aegyptiaca في بنك جينات الصحارى المصرية عن طريق كسر معالجات السكون

ناهد نور الدين * ¹⁽¹⁾ ؛ محمد علي العزازي ¹ ؛ محمد علي محمد علي ⁷ ، محمد علي ¹ ، محمد علي المكاوي¹ ا حلية العلوم التطبيقية جامعة طيبة المدينة المنورة المملكة العربية السعودية. ¹ - قسم المراعي ، مركز بحوث الصحراء ، المطرية ، القاهرة ، مصر ؛ ² - بنك جينات الصحارى المصرية ، محطة أبحاث شمال سيناء ، مركز بحوث الصحراء ، العريش ، مصر ؛ ³ - قسم الإنتاج النباتي ، كلية علوم الزراعة البيئية ، جامعة قناة السويس ، مصر. ⁴ المؤلف المراسل: <u>narp_drc@yahoo.com</u> ، nahed.nour22@gmail.com

المستخلص

أجريت الدراسة الحالية في بنك جينات الصحارى المصرية (EDGB) ، محطة أبحاث شمال سيناء ، مركز بحوث الصحراء ، مصر تناولت الدراسة الحالية استجابات بذور البلانيت aegyptiaca لبعض العوامل الكيميائية والفيزيائية ، مثل الخدش الميكانيكي ، الخدش الكيميائي ، GA3 (حمض الجبريليك) ، المعالجة الحرارية الجافة ، نترات البوتاسيوم (KNO3) في محاليل الماء ، حامض الكبريتيك (H2SO4). ، بيروكسيد الهيدروجين (H2O2) ، صنبور وماء ساخن. أشارت النتائج إلى أن أعلى نسبة إنبات تم تحقيقها باستخدام المعاملات الحرارية الجافة عند ٦٠ درجة مئوية لمدة ٥٠ دقيقة. عززت البذور المعالجة بالمعاملات الحرارية الجافة عند ٦٠ درجة مئوية لمدة ٥٠ ٢٠.٦٢٪ ومعدل الإنبات إلى آلي النتائج في نسبة الإنبات ومعات المياه الميانية والخدش الميكانيكي أفضل النتائج في نسبة الإنبات ومعدل الإنبات والإنبات القياسي تم المعالجات المعالجات لتقليل نسبة الإنبات القياسية إلى